



# The EdgeLens® In-line Security Packet Broker System

A Fail-safe Bypass Network TAP with Filtering, Aggregating and Load Balancing

Supports Management of Multiple Security and Monitoring Tools



The EdgeLens® is a fail-safe bypass TAP with a built in network packet broker for complete management of the edge of your network. Deploy multiple in-line security tools and out-ofband monitoring tools while gaining 100% network access and visibility.

The EdgeLens® is your 1U box solution for all your network security and monitoring needs. When your 1G tools can no longer keep up with your 10G network or if you need to connect multiple tools to one network link the EdgeLens provides flexibility and scalability for your network's needs today and tomorrow.

- TAP once and connect multiple in-line security appliances
- TAP a 1G link or a 10G link and deliver data to 1G and 10G tools
- TAP a 10G link and deliver data to 1G and 10G tools

### **Key Features** •

- · 1U Integrated Chassis Options:
- -One -or- Four: 1G-SX/10G-SR or LR bypass
- TAPs (with failover) for security appliances
- -Ten -or-Sixteen: SFP/SFP+ ports for passive monitoring appliances
- · Bypass TAP with heartbeat packets active switching of traffic in event of failure
- · Network Packet Broker supports: filtering, aggregating, load balancing, and regeneration

- Remote management with GUI or CLI
- SSH and HTTPS for secure management
- · TACACS+ authentication
- Syslog support
- NTP support
- Dual AC or DC hot swappable power supplies
- · 1 Management port; 1 Console port
- · Made in the USA

#### **APPLICATIONS:**

- Management of in-line security tools and out-of-band monitoring tools
- High Availability (HA) scenario (active/active or active/passive)
- > Chaining multiple in-line security tools
- Load balancing for increased bandwidth demands
- EtherChannel (Port Channel Architecture)
- Root cause analysis
- > Historical lookback
- Validate policy changes

#### Competitive Edge 🕻



- Heartbeat packet health check
- · Network failsafe for active, in-line appliances
- · Session aware load balancing
- · MPLS heading stripping
- VLAN tagging and stripping



#### **FILTERS:**

- User definable filters of Layer 2, 3 and 4
- Mac, IP, MAC, TCP, MPLS, UDP, IPv4/IPv6, Ethertype, source and definition
- Protocol: HTTP, VoIP, FTP
- VLAN ID
- User Defined Byte (UDB)
- Ingress and egress filtering

#### **TECHNOLOGY PARTNERS:**

Garland Technology's EdgeLens® In-Line Security Packet Broker System has been approved for use by:



**IMPERVA** 
















sales@garlandtechnology.com +716.242.8500 garlandtechnology.com





Wireshark



Network **Analyzers** Intrusion



Detection System Next





SSL Decryptor

٥

Data Leakage Prevention

Layer

Distributed

Denial of Service **Appliances** 

Secure Sockets

Data Forensics



**Application** Performance Monitoring



Lawful Intercept



Content Filter



Security Information and Event Management



**DPI** 

DPI 4

Packet Injection

Packet Capture

Packet Broker

Deep Packet

Packet Injection

Inspection

# The EdgeLens® In-line Security Packet Broker System

A Fail-safe Bypass Network TAP with Filtering, Aggregating and Load Balancing

Supports Management of Multiple Security and Monitoring Tools

Filtering & Tagging



The EdgeLens filters direct the flow of traffic, filters can: deny traffic, pass all traffic, pass traffic by certain criteria and tag packets. The Edglens' VLAN filters can tag packets, remove tags from packets and truncate packets.



Aggregation

#### **Aggregation**

- Any to Any configuration
- Packet slicing
- Packet truncation
- Aggregate network traffic to single or multiple tools



Load Balancing

#### **Load Balancing**

Session aware load balancing

- 1G to 1G 10G to 1G
- 1G to 10G 10G to 10G

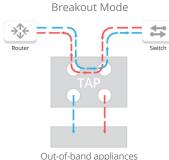


Regeneration

#### Regeneration

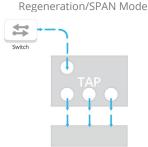
- Deliver data to security and monitoring tools
- · In-line security tools can be deployed in serial (chaining) or in parallel

### Failsafe Bypass TAP Features

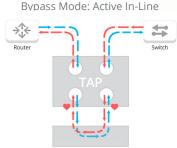


# Aggregation Mode

Out-of-band appliances



Out-of-band appliances



InLine appliances

Heartbeat packets are sent out of each monitoring port. If the heartbeat packets are not received from either direction, then Bypass mode takes effect. Heartbeat packets are never sent out onto the live network.

Bypass heartbeats are customizable, including:

- Heartbeat pattern
- Heartbeat frequency
- Number of link losses prior to activating -or- disability the Bypass

Network Failsafe recognizes power outages and automatically closes the relay circuitry in less than eight milliseconds then reconnects the two network devices connected to ports A and B.

- · Configurable for Bypass fail open or fail close
- High Availability (HA) scenario (active/active or active/passive)
- · Configure inline security tools in serial (chaining) or in parallel (load balancing)



This document is for informational purposes only. The information in this document, believed by Garland Technology to be accurate as of the date of publication, is subject to change without notice. Garland Technology assumes no responsibility for any errors or omissions in this document and shall have no obligation to you as a result of having made this document available to you or based upon the information it contains. ©2016 Garland Technology LLC. All Rights Reserved

## The EdgeLens In-line Security Packet Broker System

A Fail-safe Bypass Network TAP with Filtering, Aggregating and Load Balancing

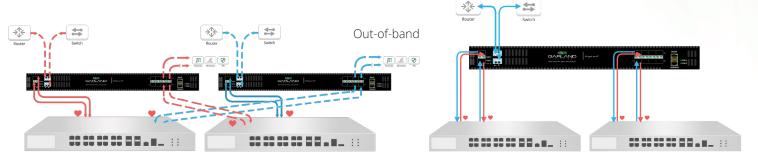
Supports Management of Multiple Security and Monitoring Tools

#### Use Cases •

Advanced Load Balancing for Four In-Line Security Tools and Two Monitoring Tools



#### High Availability Design (HA)



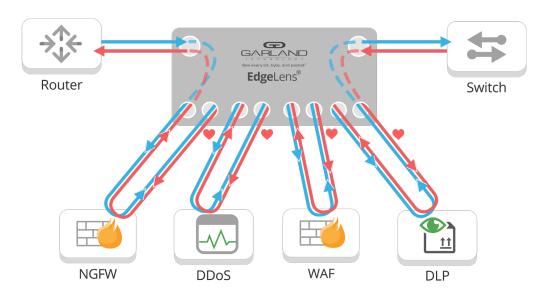
Failover from primary to backup appliance

Active/Active (Crossfire)

Failover from primary to backup appliance with two monitoring ports

Active/Passive

#### 10G Chaining - Support Up to Four Active, In-line Security Tools



# The EdgeLens In-line Security Packet Broker System

A Fail-safe Bypass Network TAP with Filtering, Aggregating and Load Balancing

Supports Management of Multiple Security and Monitoring Tools

| Filtering TAP options |  |                  |                   |                                       |                      |   |  |
|-----------------------|--|------------------|-------------------|---------------------------------------|----------------------|---|--|
| Model #               | Ports  | Network<br>Speed | SFP/SFP+<br>Ports | Bypass TAPs                           | Power<br>Consumption | Dual Hot<br>Swappable<br><b>Power Supplies*</b> |  |
| INT10G2SRBP10SFP+     | BOSESSES CONTROL DESCRIPTION OF THE PROPERTY O | 1G/10G           | 10 SFP/SFP+       | (1) 1G-SX/10G-SR TAP<br>2 fiber ports | 115 Watts            | AC  |  |
| INT10G2LRBP10SFP+     | CONTINUE (MANUAL CONTINUE CONT | 1G/10G           | 10 SFP/SFP+       | (1) 1G-SX/10G-LR TAP<br>2 fiber ports | 115 Watts            | AC  |  |
| INT10G8SRBP16SFP+     |  | 1G/10G           | 16 SFP/SFP+       | (4) 1G-SX/10G-SR TAP<br>8 fiber ports | 139 Watts            | AC  |  |
| INT10G8LRBP16SFP+     |  | 1G/10G           | 16 SFP/SFP+       | (4) 1G-SX/10G-LR TAP<br>8 fiber ports | 139 Watts            | AC  |  |

| Power Supply options  |  |  |  |
|---|--|--|--|
| PS10-HS-DC  | Hot Swappable DC -48vdc Power Supplies |  |  |
| PS10-HS-AC Hot Swappable AC Power Supplies (*Two included with each EdgeLens order) |  |  |  |

<sup>(2)</sup> Two power supplies are required for each chassis

| Available Pluggables & Cables: |  |  |  |
|--------------------------------|--|--|--|
| Model #                        | Description  |  |  |
| SFPTX                          | SFP 10/100/1000 Copper RJ-45 Connector   |  |  |
| SFPSX                          | SFP 1000Base-SX Multi-Mode Fiber LC Connector                                  |  |  |
| SFPLX                          | SFP 1000Base-LX Single Mode Fiber LC Connector                                 |  |  |
| SFP+SR                         | SFP+ Dual Speed 1 Gigabit-SX / 10 Gigabit-SR Multi-Mode<br>Fiber LC Connector  |  |  |
| SFP+LR                         | SFP+ Dual Speed 1 Gigabit-LX / 10 Gigabit-LR Single Mode<br>Fiber LC Connector |  |  |
| SFP+ER                         | SFP+ 10Gigabit-ER Single-Mode Fiber LC Connector                               |  |  |
| SFP+SR10                       | SFP+ 10Gigabit-SR Multi-Mode Fiber LC Connector - only supports 10G            |  |  |
| SFP+LR10                       | SFP+ 10Gigabit-LR Multi-Mode Fiber LC Connector - only supports 10G            |  |  |
| TWINAX1M*                      | Twinax Copper Direct Connect Cable SFP+ 10Gigabit 1 Meter                      |  |  |



#### **1U Chassis Specifications:**

(2) AC Power Supplies Included

Max. system throughput: Support for: SFP(SX, LX and TX) and SFP+ (SR, LR, ER) Operating Temp: 0 to 40° C or 32 to 104° F Operating Humidity: 5 to 95% Dimensions: 20" L x 1.75" H x 17.25" W (508.00mm L x 44.45 mm H x 438.15mm W) Airflow: 100 IF/m

**APPROVALS:** 

Full RoHS compliance EMC, FCC Class A, UL (Safety) Certifications



This document is for informational purposes only. The information in this document, believed by Garland Technology to be accurate as of the date of publication, is subject to change without notice. Garland Technology assumes no responsibility for any errors or omissions in this document and shall have no obligation to you as a result of having made this document available to you or based upon the information it contains. ©2016 Garland Technology LLC. All Rights Reserved

<sup>\*</sup>Also available in 5 and 10 meters.